



# **Ferrule Crimping Tool Kit**

Art. No.: WZ0068

#### **Technical Features**

Self-adjustable ratchet wire crimping tool with 1200 pcs wire end ferrules

Ferrule crimping range from 0,25–6 mm<sup>2</sup> (AWG 23–10)

Included ferrules : 200 pcs x 22 AWG (White), 200 pcs x 20 AWG (Grey), 200 pcs x 18 AWG (Red), 250 pcs x 16 AWG (Black), 250 pcs x 14 AWG (Blue), 50 pcs x 12 AWG (Grey), 50 pcs x 10 AWG (Yellow)

Product dimension: 175x81x24,5 mm

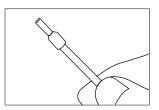
### How to Use

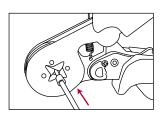


0,25–6,0 mm<sup>2</sup> (AWG 23–10)

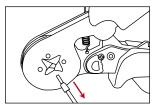
- (1) Strip the wire to proper length and insert the wire into ferrule terminal.
- Squeeze the handles together to open the tool.
- Insert the ferrule into the die profile.
- (4) Close the tool slightly until the ratchet engages in the end.

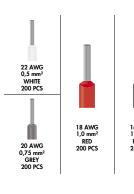






(5) Release the handles, the ferrule terminal is tightly crimped with the wire.







\*The specifications and pictures are subject to change without prior notice. \*All trade names referenced are the registered trademarks of their respective owners.



## **Package Content**

1x Ferrule Crimping Tool 200x 22 AWG (White) 200x 20 AWG (Grey) 200x 18 AWG (Red) 250x 16 AWG (Black) 250x 14 AWG (Blue) 50x 12 AWG (Grey) 50x 10 AWG (Yellow)

### **Packaging Information**

Packing Dimension	mm
Packing Weight	kg
Carton Dimension	mm
Carton Q'ty	pcs
Carton Weight	kg





\*The specifications and pictures are subject to change without prior notice. \*All trade names referenced are the registered trademarks of their respective owners.